

HP Parts Reference Guide™ www.hp.com/go/hpparts

Electronic Accessories

ADF Assembly

C9143A 50 page ADF assembly upgrade kit - Adds automatic document feeder capabilities to the LaserJet 3300

Cable (Interface)

8120-8485 Universal Serial Bus (USB) interface cable - Type 'A' connector to type 'B' connector, 1.8m (6.0 ft) long

C2950A IEEE-1284 Bi-Tronics parallel cable - DB-25 (M) connector (type A) to 36 pin Centronics (M) connector (type B) - 2.0m

(6.6ft) long

5063-1256 New Part for C2950A

C2951A IEEE-1284 Bi-Tronics parallel cable - DB-25 (M) connector (type A) to 36 pin Centronics (M) connector (type B) - 3.0m

(9.8ft) long

8121-0712 Universal serial bus (USB) interface cable - Type 'A' connector to type 'B' connector - 0.6m (24-inches) long

Interface (Product)

J6038A HP JetDirect 310X external print server - Fast Ethernet Internet connector for sharing network peripherals with USB

ports, in a 10/100 TX LAN environment - Has one USB printer port and one RJ-45 10/100 Base-TX connector

Memory (DIMM)

C7842-67901 8MB, 100-pin SDRAM DIMM memory module C7843-67901 16MB, 100-pin SDRAM DIMM memory module C7845-67901 32MB, 100-pin SDRAM DIMM memory module

C7846-67901 64MB SDRAM - 100MHz synchronous DRAM - DIMM package

Q1887-67901 New Part for C7846-67901

Memory (Product)

C7842A 8MB, 100-pin SDRAM DIMM memory module C7843A 16MB, 100-pin SDRAM DIMM memory module C7845A 32MB, 100-pin SDRAM DIMM memory module

C7846A 64MB SDRAM - 100MHz synchronous DRAM - DIMM package

Q1887AX New Part for C7846A

Q1887A 64MB, 100-pin synchronous SDRAM DIMM memory module

Electronics/Power Cords

Cable

19

20

21

22

24

16	C9124-60111	Cable assembly - Connects between the control panel keypad and the scanner formatter PC board assembly
17	C9124-60116	Flex Cable Assembly - Interconnects the scanner formatter PC board assembly to the printer formatter PC board
18	RG0-1074-000CN	Cable assembly with ferrite - 4 pin (F) connector on both ends - 35.7cm (14.1 inches) long - Connects between the laser/scanner assembly and the formatter board

laser/scarnier assembly and the formatter boo

RH2-5440-000CN Flex cable - Has two 10 pin (M) edge connectors - 11.4cm (4.5 inches) long - Connects between the laser/scanner

assembly and the formatter PC board

Control Panel

C9124-60108 Control panel keypad assembly - Has 'Copy', 'Print' and 'Scan' key functions - Does NOT include the bezel - Used with

the LaserJet 3300, 3320 and 3320n only

Fan/Airflow Guide

RG0-1119-000CN Fan and airflow guide assembly - Mounts to the upper front on the right side plate

Laser/Scanner

RG9-1486-000CN Laser/scanner assembly - Mounts on top of the print structure frame

PC Board

C8066-60002 Scanner Formatter PC board assembly - Includes the PC board and interconnecting flex cable - Mounts to the left end of

the scanner assembly - When upgrading to the new scanner board also order the RFI sheild

C9158-60002 Formatter PC Board assembly - Mounts on the left side frame

25 RG0-1117-040CN Engine control PC board - Main logic and power supply board for the printer - Mounts in the bottom of the printer (For

110V to 127V operation)



47

48

49

C9124-40023

C9124-40024

C9124-40025

3300 only

3300 only

3300 only

LaserJet 3300 MFP Printer

HP Parts Reference Guide™ www.hp.com/go/hpparts

Electronics/Power Cords

Ele	ectronics/Power C	ords
	PC Board	
26	RG0-1118-050CN	Engine control PC board - Main logic and power supply board for the printer - Mounts in the bottom of the printer (For 220V to 240V operation)
	Power Cord	
	8120-6800	Power cord (Flint Gray) - 16 AWG, 2.3m (7.5ft) long - Has straight (F) receptacle (For 240V in Israel)
	8120-6809	Power cord (Dove Gray) - 2.3m (7.5ft) long - Has straight (F) receptacle (For 240V operation in the United Kingdom, Hong Kong, Singapore, Malaysia)
	8120-6811	Power cord (Flint Gray) - 17 AWG, 2.3m (7.5ft) long - Has straight (F) receptacle (For 220V in Europe, Saudi Arabia, South Africa, India, and Korea)
	8120-6812	Power cord (Flint Gray) - 18 AWG, 2.3m (7.5ft) long - Has straight (F) receptacle (For 120V in the USA, Canada, Mexico, Philippines, and Taiwan)
	8120-6813	Power cord (Flint Gray) - 17 AWG, 2.3m (7.5ft) long - Has straight (F) receptacle (For 220V in South Africa, Saudi Arabia, and India)
	8120-6814	Power cord (Flint Gray) - 17 AWG, 2.3m (7.5ft) long - Has straight (F) receptacle (For 220V in Denmark)
	8120-6815	Power cord (Flint Gray) - 17 AWG, 2.3m (7.5ft) long - Has straight (F) receptacle (For 220V in Switzerland)
	Sensor	
34	RG0-1072-000CN	Paper sensor PC board - Small board with optical flag sensor (Flag not included) - For sensing leading edge of paper - Mounts on the paper feed assembly in the paper pick-up assembly
35	RG0-1082-000CN	Delivery sensor PC board - Small board with optical flag sensor (Flag not included) - For sensing paper output - Mounts on the bottom center of the fusing assembly
	Shield	
	C9124-00002	RFI sheild for the scanner controller PC board assembly
	Solenoid	
37	RH7-5315-000CN	24VDC Solenoid - Engages the pick-up roller gear/clutch assembly - Mounts on the right side plate assembly
	Speaker	
38	C9124-60113	Speaker assembly - Includes the speaker and cable - Mounts in the lower part of the control panel support chassis
	Spring	
39	RA0-1035-000CN	Torsion spring - Provides high voltage connection to the toner cartridge (developing cylinder) - Mounts between the paper pickup roller and the transfer roller on the left side of the paper pickup assembly
40	RA0-1200-000CN	Torsion spring - Provides high voltage connection to the toner cartridge (primary charging roller) - Mounts behind the transfer roller on the left side of the paper pickup assembly
Ex	ternal Case Parts	
	Bezel	
41	C9124-40017	Control panel bezel - Oval shaped plastic piece with cutouts for the control function keys (Korean) - For the LaserJet 3300 only
42	C9124-40018	Control panel bezel - Oval shaped plastic piece with cutouts for the control function keys (Simplified Chinese) - For the LaserJet 3300 only
43	C9124-40019	Control panel bezel - Oval shaped plastic piece with cutouts for the control function keys (Thai) - For the LaserJet 3300 only
44	C9124-40020	Control panel bezel - Oval shaped plastic piece with cutouts for the control function keys (Greek) - For the LaserJet 3300 only
45	C9124-40021	Control panel bezel - Oval shaped plastic piece with cutouts for the control function keys (Turkish) - For the LaserJet 3300 only
46	C9124-40022	Control panel bezel - Oval shaped plastic piece with cutouts for the control function keys (Portuguese) - For the LaserJet

© 2004 Hewlett-Packard 2

Control panel bezel - Oval shaped plastic piece with cutouts for the control function keys (French) - For the LaserJet

Control panel bezel - Oval shaped plastic piece with cutouts for the control function keys (German) - For the LaserJet

Control panel bezel - Oval shaped plastic piece with cutouts for the control function keys (Spanish) - For the LaserJet



HP Parts Reference Guide™ www.hp.com/go/hpparts

External Case Parts

	Bezel	
50	C9124-40026	Control panel bezel - Oval shaped plastic piece with cutouts for the control function keys (Dutch) - For the LaserJet 3300 only
51	C9124-40027	Control panel bezel - Oval shaped plastic piece with cutouts for the control function keys (Norwegian) - For the LaserJet 3300 only
52	C9124-40028	Control panel bezel - Oval shaped plastic piece with cutouts for the control function keys (Swedish) - For the LaserJet 3300 only
53	C9124-40029	Control panel bezel - Oval shaped plastic piece with cutouts for the control function keys (Hebrew) - For the LaserJet 3300 only
54	C9124-40030	Control panel bezel - Oval shaped plastic piece with cutouts for the control function keys (Finnish) - For the LaserJet 3300 only
55	C9124-40031	Control panel bezel - Oval shaped plastic piece with cutouts for the control function keys (Danish) - For the LaserJet 3300 only
56	C9124-40032	Control panel bezel - Oval shaped plastic piece with cutouts for the control function keys (Italian) - For the LaserJet 3300 only
57	C9124-40033	Control panel bezel - Oval shaped plastic piece with cutouts for the control function keys (Russian) - For the LaserJet 3300 only
58	C9124-40034	Control panel bezel - Oval shaped plastic piece with cutouts for the control function keys (Czech) - For the LaserJet 3300 only
59	C9124-40035	Control panel bezel - Oval shaped plastic piece with cutouts for the control function keys (Hungarian) - For the LaserJet 3300 only
60	C9124-40036	Control panel bezel - Oval shaped plastic piece with cutouts for the control function keys (Polish) - For the LaserJet 3300 only
61	C9124-40037	Control panel bezel - Oval shaped plastic piece with cutouts for the control function keys (Arabic) - For the LaserJet 3300 only
62	C9124-40038	Control panel bezel - Oval shaped plastic piece with cutouts for the control function keys (English) - For the LaserJet 3300 only
63	C9124-40039	Control panel bezel - Oval shaped plastic piece with cutouts for the control function keys (Traditional Chinese) - For the LaserJet 3300 only
	Cover	
64	C9124-40002	Left scanner cover - Mounts on the left end of the scanner assembly - Covers the scanner formatter PC board
65	C9124-40003	Right scanner cover - Mounts on the right side of the scanner assembly
66	C9124-60117	Document Cover (or Lid) - Lift-up plastic lid that covers the scanner glass - Used with LaserJet models that did not come with an ADF assembly
67	RA0-1450-020CN	Front cover - Lower front of printer - With opening for inserting the paper input tray assembly
68	RF0-1100-000CN	Top cover assembly - Has face-down paper output tray molded into it - Mounts to top of printer - Provides mounting support for the scanner assembly
69	RG0-1114-000CN	Rear cover assembly - Includes rear cover and fold down face-up (or straight through) paper output tray (tray is NOT sold separately)
70	RG0-1116-000CN	Right side cover assembly - Has molded-in air intake louvers
	Door	
71	RG0-1113-000CN	Left side door assembly - Includes the left side door and hinge - Provides access to connect the printer interface cables
72	RG0-1115-040CN	Toner cartridge door - Fold down door used when accessing the toner cartridge - Mounts to the top of the front cover
	Foot	
73	RA0-1003-000CN	Rubber foot - Used for the rear feet on the bottom of printer - Mounts on the front bottom frame of the paper pick-up assembly (two used)
74	RA0-1197-000CN	Rubber foot - Used for the front feet on the bottom of the printer - Mounts on the bottom of the right and left side plate assemblies (two used)



HP Parts Reference Guide™ www.hp.com/go/hpparts

Extern	al	Case	Parts
--------	----	------	--------------

Namep	late/Logo
-------	-----------

7121-8043 Jewel - Rectangular silver plastic piece with the HP logo - Mounts to the toner cartridge door

Pan

75

78

79

80

81

82

83

84

85

86

87

88

89

76 RA0-1127-000CN Support pan (case) for the print engine controller board - Metal pan which also acts as part of the bottom of the printer

Screw

0515-4330 Pan head plastite screw with washer - M3.0 x 1.27, 9.1mm long, Number 2 Phillips - Used to secure the scanner side

panels, the scanner formatter PC board assembly, the scanner ADF glass frame, and the control panel to the support

chassis (10 used)

0515-4331 Pan head plastite screw with washer - M4.0 x 1.75, 13.1mm long, Number 2 Phillips - For securing the scanner to the

printer (four used)

RY7-5082-000CN Screw kit - Includes nine bags of different size screws - This is a complete set of screws for the Printer portion of the

LaserJet 3300 series printer

Support

C9124-40006 Support Chassis - Curved plastic piece that supports the control panel keypad - Mounts to the front of the scanner

assembly

RA0-1470-000CN Support frame - Curved plastic support piece - Mounts on the bottom left side of the printer (below the left side door)

Fusing Assembly Parts

Bushing

RA0-1104-000CN Roller bushing/retainer - Mounts on the right end of the face-up output roller and retains it in the fusing assembly

Fusing Assembly

RG9-1494-000CN

RA0-1089-000CN

RG9-1493-000CN Fusing assembly - Bonds toner to paper with heat (For 100V to 120V operation) - Mounts in the upper rear of the printer

Fusing assembly - Bonds toner to paper with heat (For 220V to 240V operation) - Mounts in the upper rear of the printer

Gear

RA0-1088-000CN 29 tooth gear - Mounts on the end of the pressure roller - Largest of the three gears on the fusing assembly

17 tooth gear - Mounts on the end of the face-up output roller - Center gear of three gears on the fusing assembly

Roller

RF0-1003-000CN Face-up (straight through) output roller - Metal shaft with two rollers - Mounts in the fusing assembly behind the pressure

roller

Roller Assembly

RG0-1010-000CN Output roller assembly - Includes face-down delivery roller, 4 spring-loaded presure rollers, support frame, and drive

gear - Delivers printed pages to the output tray on top of the printer - Mounts on the top rear of the fusing assembly

Sensor

RG0-1082-000CN Delivery sensor PC board - Small board with optical flag sensor (Flag not included) - For sensing paper output - Mounts

on the bottom center of the fusing assembly

Other Accessories

Cartridge

C7115-60101 Ultraprecise black toner cartridge - Will print approximately 2,500 pages - For CREW fulfillment
C7115A Ultraprecise black toner cartridge - Will print approximately 2,500 pages based on a 5% print density
C7115X Ultraprecise black toner cartridge - Will print approximately 3,500 pages based on a 5% print density

Cleaning Supplies

5090-3379 Toner cleaning cloth - Specially treated cloth for absorbing toner (1 per package) - Ideal for clening up toner spills

Manual

C9124-90948 LaserJet 33xx series MFP service manual - Printed version (English)



114

115

LaserJet 3300 MFP Printer

	arts Reference Guide™ www.hp.com/go/hpparts
ner Internal Parts	
Bracket	
RA0-1446-000CN	Left side fuser bracket (L-shaped) - Provides mounting support for the fusing assembly - Mounts to the upper rear corne of the left side plate
RA0-1447-000CN	Right side fuser bracket (L-shaped) - Provides mounting support for the fusing assembly - Mounts to the upper rear corner of the right side plate
Clamp	
WT2-5694-000CN	Snap-in cable clamp - Secures the drive motor cable from the controller PC board to the metal support pan
Gear	
RA0-1176-000CN	69 tooth gear - Large gear with ribs and six small holes - Mounts on on a rod in the upper rear corner of the right side plate
Gear Assembly	
RA0-1172-000CN	17 tooth gear assembly - Includes the 17 tooth gear mounted on a black plastic bracket - Mounts to the right side plate assembly
RG0-1020-000CN	Gear/clutch assembly (Solenoid activiated) - Includes the two gear bodies and internal spring - Drives the pickup roller is the paper pickup assembly
Guide	
RA0-1181-000CN	Guide - For the shutter lever on the laser/scanner assembly - Mounts on the metal support bracket for the laser/scanner assembly
RA0-1451-000CN	Front guide assembly - Ribbed plastic piece that runs the width of the printer - Mounts to the front of the left and right side plates
Lever	
RA0-1182-000CN	Shutter lever - Spring loaded lever - Mounts to the top of the laser/scanner assembly
Link	
RA0-1457-000CN	Connecting link - Connects between the sliding linkage on the left and right side plates and the toner cartridge access door (two used)
Motor	
RH7-1473-000CN	Stepper motor assembly - Drives all rollers amd fusing assembly via the gear train on the right side plate - Mounts on the inside rear of the right side plate
Plate	
RG0-1001-040CN	Right side plate assembly - Includes the right side plate, drive motor, most all drive gears, and cam levers - Does not come with the pick-up roller solenoid or 69 tooth gear - Right side of the internal printer mechanism
RG0-1002-060CN	Left plate assembly - Left side of internal printer mechanism - Plate that the formatter PC board mounts to
Screw	
0515-2908	Pan head machine screw with washer - $M3.0 \times 0.5$, 6mm long, Number 2 Phillips - Used to Mount the printer formatter board and shield to the left side plate (five used)
Shield	
C9124-00003	RFI shield - Metal plate that covers the formatter PC board - Mounts on the left side plate
Spacer	
RA0-1128-000CN	Printed circuit board spacer - Mounts between the print engine control board and the metal support pan (six used)
Spring	
RA0-1169-000CN	Compression spring - Provides tension for the shutter lever - Mounts between the shutter lever and the laser/scanner assembly
RA0-1212-000CN	Tensoin spring - Provides tension for lever - Mounts on the lower front on the right side plate
Support	
RA0-1173-000CN	Mounting support - Metal piece that supports the paper pick-up solenoid (SL001) - Mounts on the right side plate
	Ner Internal Parts

© 2004 Hewlett-Packard

RA0-1444-000CN Front cover support (L-shaped) - Mounts on the upper left corner of the left side plate

RA0-1452-000CN Front cover support (L-shaped) - Mounts on the upper right corner of the right side plate



HP Parts Reference Guide™ www.hp.com/go/hpparts

i n	vent	www.hp.com/go/hpparts
Ра	per Path Parts	
	Fusing Assembly	
116	RG9-1493-000CN	Fusing assembly - Bonds toner to paper with heat (For 100V to 120V operation) - Mounts in the upper rear of the printer
117	RG9-1494-000CN	Fusing assembly - Bonds toner to paper with heat (For 220V to 240V operation) - Mounts in the upper rear of the printer
	Laser/Scanner	
118	RG9-1486-000CN	Laser/scanner assembly - Mounts on top of the print structure frame
	Paper Pick-Up	
119	RG0-1120-000CN	Paper pick-up assembly - Includes the pick-up roller, paper feed roller assembly, separation pad, plastic housing and other associated parts - Mounts in the bottom of the printer
	Roller	
120	RF0-1008-000CN	Paper Pick-up Roller ('D' shaped roller) - Picks up media from the paper input tray - Clips in the holder on the paper pick -up shaft
	RL1-0303-000CN	New Part for RF0-1008-000CN
121	RG9-1483-000CN	Transfer roller assembly - Transfers static charge to the media being printed on - Mounts in the top rear of the paper pick-up assembly
Pa	per Pick-Up Assy	Parts
l	Foot	
122	RA0-1003-000CN	Rubber foot - Used for the rear feet on the bottom of printer - Mounts on the front bottom frame of the paper pick-up assembly (two used)
	Gear Assembly	
123	RY7-5081-000CN	Gear/clutch assembly kit - Includes 19-tooth/31-tooth double-gear body, ratcheted shaft piece and spring - For driving the paper feed roller shaft in the paper pickup assembly
	Ground Plane	
124	RA0-1072-000CN	Grounding Plate - L-shaped, spring steel - Mounts on the left end of the paper pickup assembly
	Pad	
125	RF0-1014-000CN	Separation pad assembly - Mounts on a spring loaded arm in the paper pick-up assembly
	Paper Pick-Up	
126	RG0-1120-000CN	Paper pick-up assembly - Includes the pick-up roller, paper feed roller assembly, separation pad, plastic housing and other associated parts - Mounts in the bottom of the printer
	Plate	
127	RG0-1124-000CN	Paper lift plate assembly (Priority input tray) - Plastic plate assembly that includes the two blue paper width adjusters - Mounts to the top front of the paper pick-up assembly
	Roller/Holder	
128	RG0-1005-000CN	Paper feed roller assembly - Includes feed roller, feed roller base assembly, retainer bushings, paper input leading edge sensor, sensor flag and spring - Mounts on the bottom of the paper pick-up assembly
	Sensor	
129	RG0-1072-000CN	Paper sensor PC board - Small board with optical flag sensor (Flag not included) - For sensing leading edge of paper - Mounts on the paper feed assembly in the paper pick-up assembly
	Shaft	
130	RG0-1007-000CN	Paper pick-up shaft assembly - Includes the shaft, the two cams, pick-up roller holder, and end cap - Mounts in the paper pick-up assembly
	RG0-1007-020CN	New Part for RG0-1007-000CN
	Spring	
131	RA0-1035-000CN	Torsion spring - Provides high voltage connection to the toner cartridge (developing cylinder) - Mounts between the paper pickup roller and the transfer roller on the left side of the paper pickup assembly
132	RA0-1200-000CN	Torsion spring - Provides high voltage connection to the toner cartridge (primary charging roller) - Mounts behind the transfer roller on the left side of the paper pickup assembly



HP Parts Reference Guide™ www.hp.com/go/hpparts

Paper Tray Parts

Cover

RG0-1122-000CN Paper tray cover assembly - Includes clear plastic cover with blue width adjustment guides for 'priority' paper input -

Covers the LaserJet paper input tray

Tray

134

RG0-1121-000CN Printer input paper tray assembly - Includes bottom tray, blue paper length adjustment lever, and extension arm (also

includes the paper tray cover)

Paper/Transparency/Labels

Film (Transparency)

92296T LaserJet printer transparency film - A size (8.5 x 11-inches) - 50 sheets per box
92296U LaserJet printer transparency film - A4 size (21.0cm x 29.7cm) - 50 sheets per box

Labels

Q2550A White full-sheet labels - A size (8.5 x 11-inches) - 25 sheets

Q2551A White full-sheet labels - A size (8.5 x 11-inches) - 100 sheets

Q2587A White labels - 2.54cm (1in) x 6.67cm (2.63in) labels - 25 sheets

Q2588A White labels - 2.54cm (1in) x 6.67cm (2.63in) labels - 100 sheets

Q2589A White address labels - 3.39cm (1.33in) x 10.2cm (4in) labels - 25 sheets
Q2590A White address labels - 3.39cm (1.33in) x 10.2cm (4in) labels - 100 sheets
Q2591A White shipping labels - 5.08cm (2in) x 10.2cm (4in) labels - 25 sheets
Q2592A White shipping labels - 5.08cm (2in) x 10.2cm (4in) labels - 100 sheets
Q2593A White address labels - 1.27cm (0.5in) x 4.45cm (1.75in) labels - 25 sheets
Q2594A White address labels - 8.47cm (3.33in) x 10.2cm (4in) labels - 100 sheets

Paper (Glossy)

Q2415A Soft gloss LaserJet paper - Soft gloss finish on both sides, 95 brightness - A size (8.5 x 11-inches) - 500 sheets per box

Q2417A Soft gloss LaserJet paper - Soft gloss finish on both sides, 95 brightness - A4 size (21.0cm x 29.7cm) - 250 sheets per

DOX

Q2419A High gloss LaserJet paper - High gloss finish on both sides, 95 brightness - A size (8.5 x 11-inches) - 200 sheets per

box

Q2421A High gloss LaserJet paper - High gloss finish on both sides, 95 brightness - A4 size (21.0cm x 29.7cm) - 200 sheets per

box

Scanner Assembly Parts

Cover

152

154

156

151 C9124-40002 Left scanner cover - Mounts on the left end of the scanner assembly - Covers the scanner formatter PC board

C9124-40003 Right scanner cover - Mounts on the right side of the scanner assembly

153 C9124-60117 Document Cover (or Lid) - Lift-up plastic lid that covers the scanner glass - Used with LaserJet models that did not come

with an ADF assembly

Glass Assembly

C7296-00014 ADF glass window - Small glass window that mounts on the left end of the flatbed scanner assembly - Stationary

window for the moving document fed from the ADF assembly

PC Board

C8066-60002 Scanner Formatter PC board assembly - Includes the PC board and interconnecting flex cable - Mounts to the left end of

the scanner assembly - When upgrading to the new scanner board also order the RFI sheild

Retainer

C9124-40005 Retainer frame (U-shaped) - Retains the small piece of glass that is used with the ADF assembly - Mounts on the left

end of the scanner assembly

Scanner

157 C9124-60103 Flatbed scanner assembly - Mounts to the top of the printer



HP Parts Reference Guide™ www.hp.com/go/hpparts

Scanner Assembly Parts

Screw

158

159

160

0515-4257 Pan head taptite screw with washer - M3.0 x 0.5, 6mm long, Number 2 Phillips - The single black screw (of the three

screws) that secure the scanner formatter PC board assembly to the scanner case

Pan head plastite screw with washer - M3.0 x 1.27, 9.1mm long, Number 2 Phillips - Used to secure the scanner side

panels, the scanner formatter PC board assembly, the scanner ADF glass frame, and the control panel to the support

chassis (10 used)

0515-4331 Pan head plastite screw with washer - M4.0 x 1.75, 13.1mm long, Number 2 Phillips - For securing the scanner to the

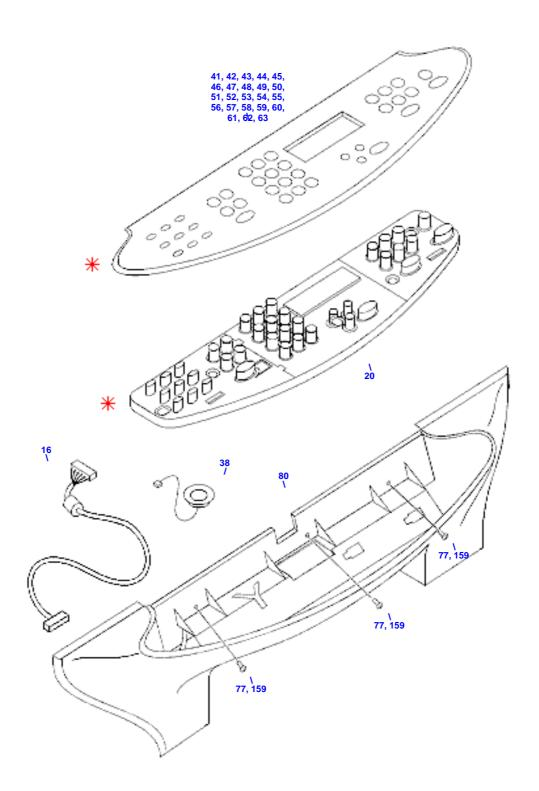
printer (four used)

Shield

C9124-00002 RFI sheild for the scanner controller PC board assembly



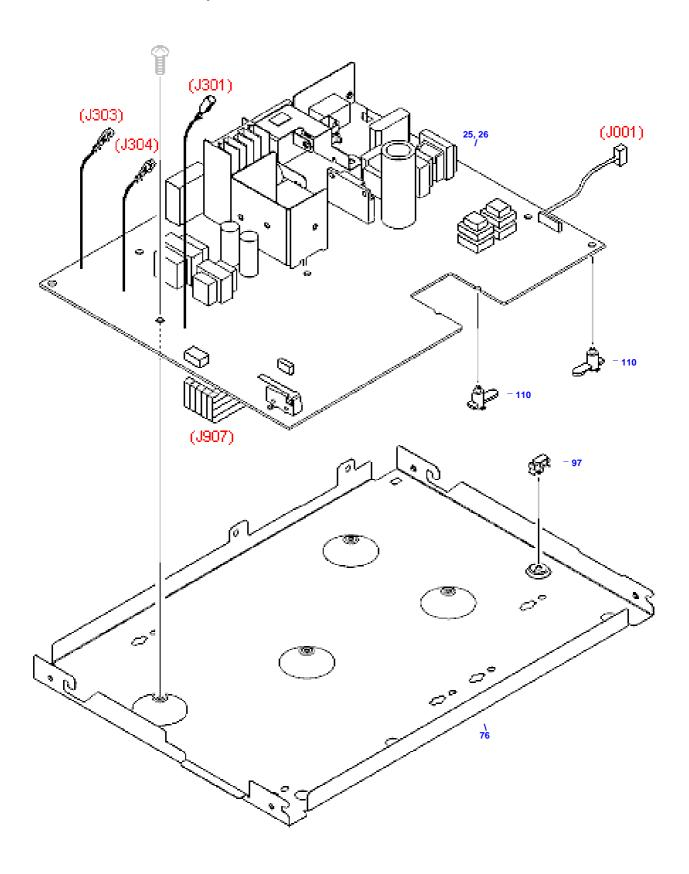
Control Panel Assembly



* Note: The Control Panel Bezel and Keypad Assembly may differ in appearance from what is shown above as it is model dependant.

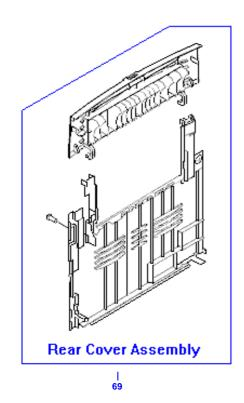


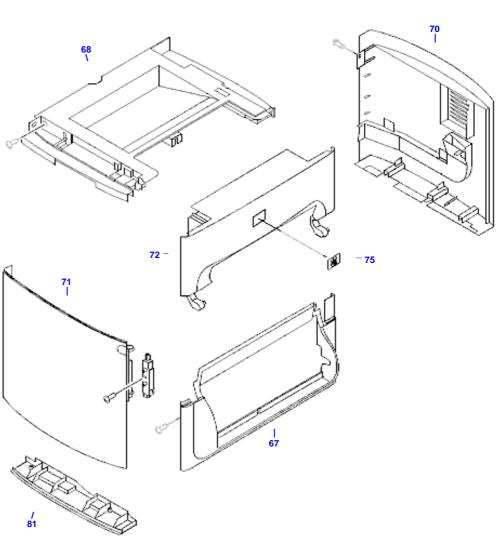
Engine Controller PC Board Assembly





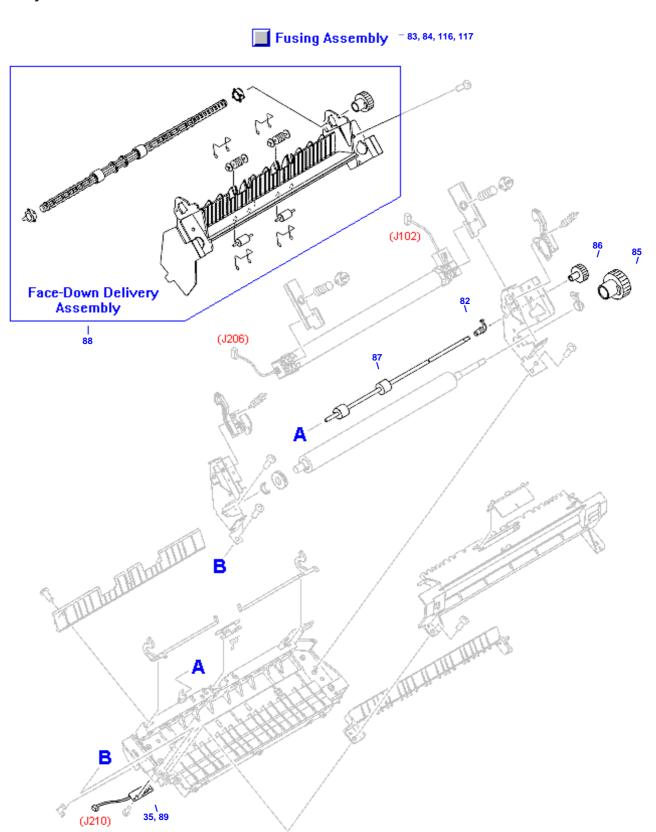
External Printer Covers





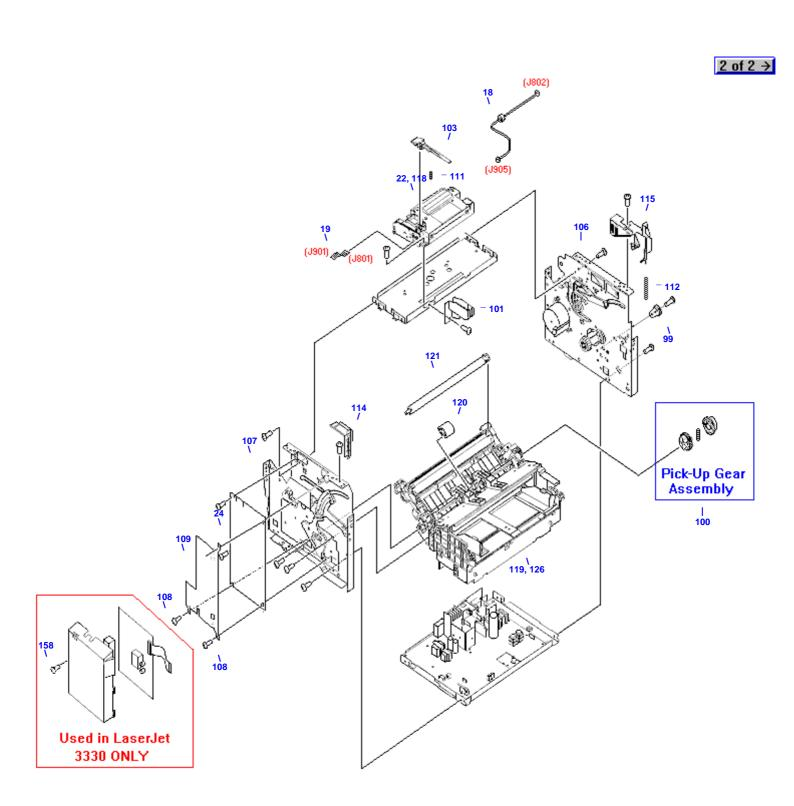


Fusing Assembly



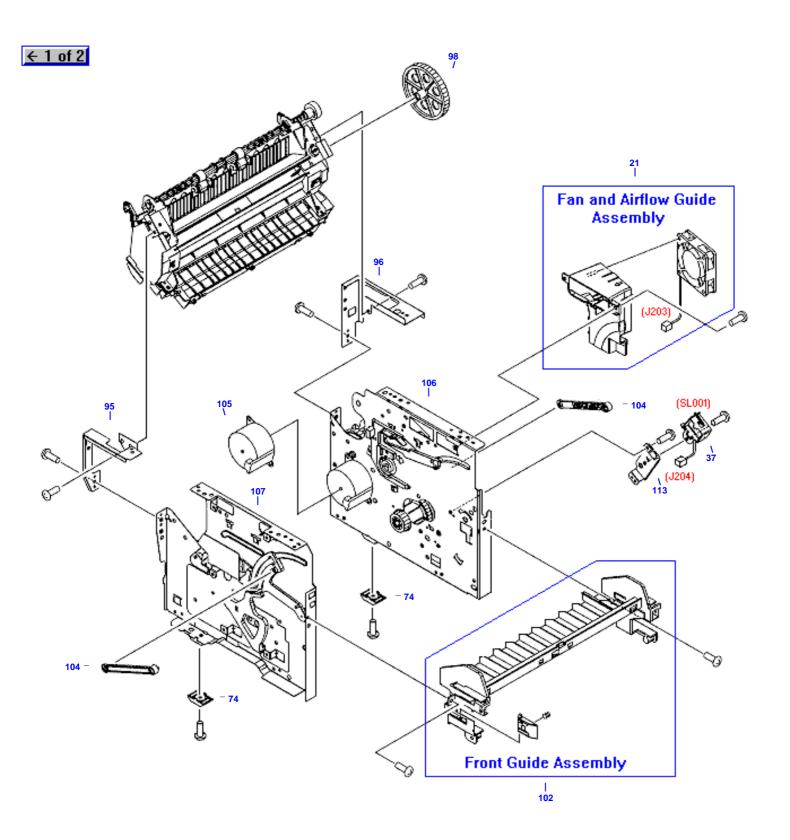


Internal Components (1 of 2)



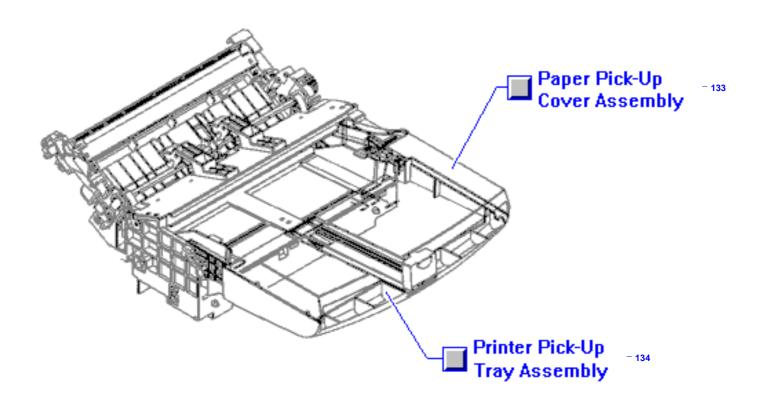


Internal Components (2 of 2)



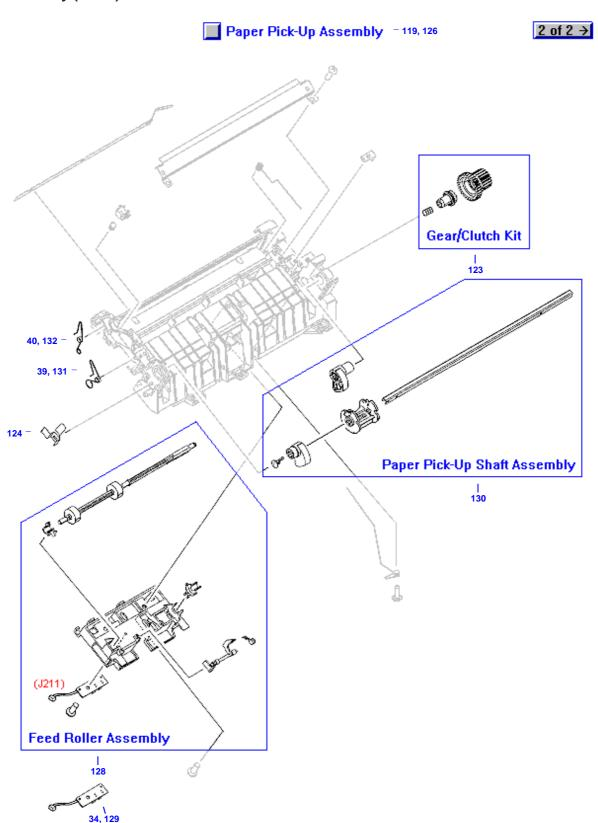


Paper Input Tray



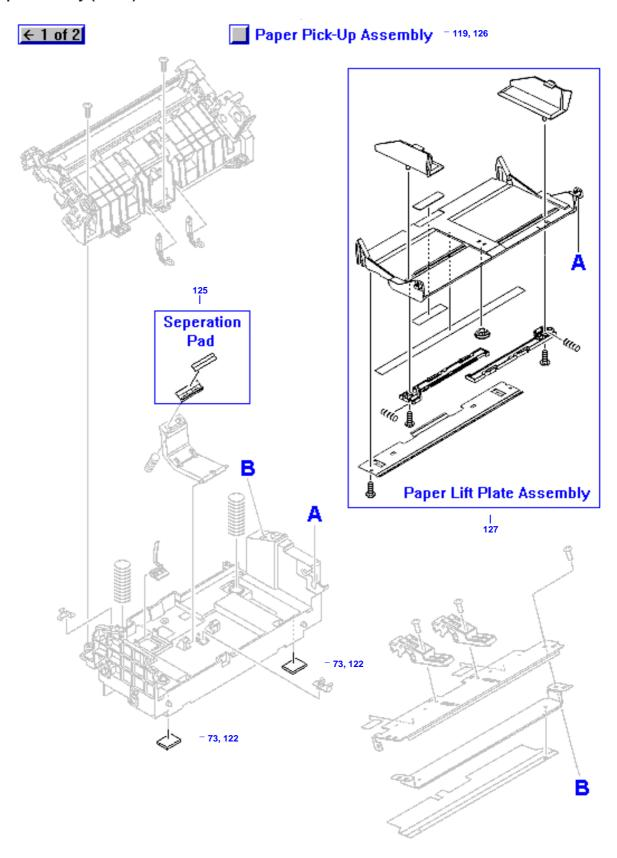


Paper Pick-Up Assembly (1 of 2)



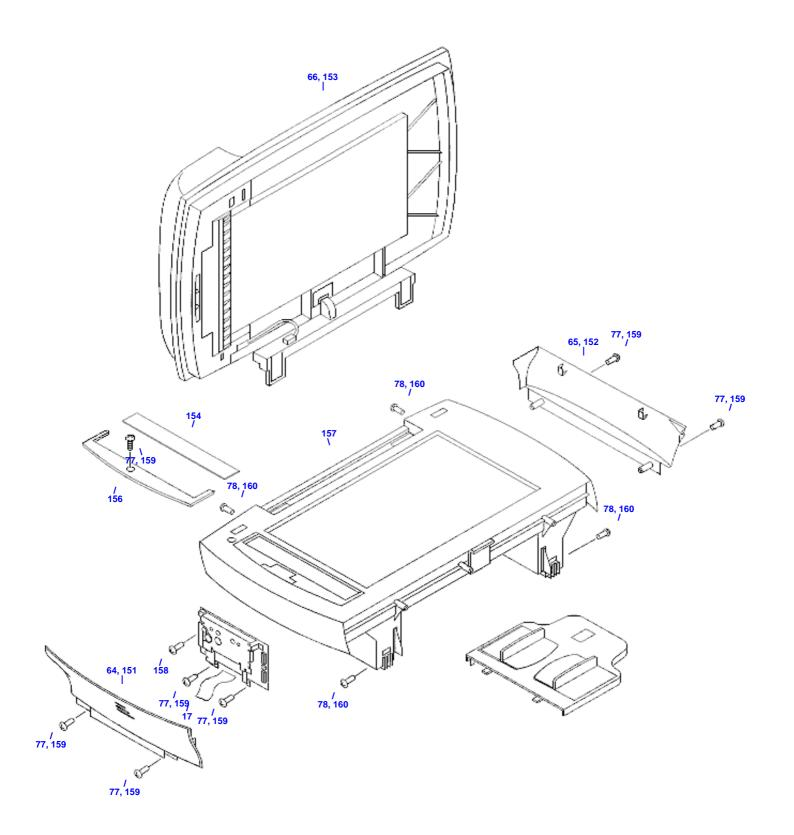


Paper Pick-Up Assembly (2 of 2)





Scanner and ADF Assemblies





Screw Kit



LaserJet 1000/1200 Scew Kit -79



HP Parts Reference Guide

http://www.hp.com/go/parts

HP PartSurfer

http://partsurfer.hp.com

HP Parts Ordering Information

http://www.hp.com/go/hpparts

HP Parts Questions/Comments

http://partsurfer.hp.com/contactus.htm